NOTICE OF MEETING (•) OF THE

COMMISSIONERS COURT OF JACK COUNTY, TEXAS

• Assistive Listening Devices Available on Request for Use During Court Session

Notice is hereby given that a Meeting of the above named Commissioners Court will be held on **Monday the 2nd day** of **December, 2013 at 10:00 o'clock a.m.**, in the County Courthouse, Jacksboro, Texas, at which time the following subjects* will be discussed and appropriate action taken, to-wit:

These subjects may or may not be discussed in the order shown. All items listed below as part of the called "Consent Agenda Items" require no deliberation by the Court. Each Court member has the prerogative of removing an item from this agenda so that it may be considered separately.

1.	PUBLIC FORUM (Limited to 5 minutes per person);	FILED FOR RECORD
2.	PAYMENT OF CLAIMS;	NOV 2 7 2013
3.	CONSENT AGENDA ITEMS:	JANICE ROBINSON, County Clerk JACK COUNTY, TEXAS
	(a) Approval of Minutes of November 8, 2013 and November 13, 2013;(b) Review and Acceptance of Treasurer's and Auditor's Monthly Report for period ending October 31, 2013;	BYDEPUT
	(c) Approval of Road Crossing by Atlas Barnett, LLC on Cocoa Cola Ranch Road in	Precinct #1;
	 (d) Approval of Road Crossing by Atlas Barnett, LLC on Brown Road in Precinct #3; (e) Approval of District Clerk's request to expend funding from her Records Manager Records Preservation Fund (RMPF) in purchase of flat bed scanners and new communications. 	nent

Μ.

- 4. Timed Agenda: None
- 5. Discussion of Commissioner Precinct Operations;
- 6. Update on Courthouse Interior Repair Project 2013;
- 7. Approval of request by the "Pink Ladies" to place repaired, decorative lighted holiday decorations on Courthouse lawn;
- 8. Update by County Judge for Christmas lighting for Courthouse exterior;
- 9. Presentation by County Clerk on her Joint Election Services Contract on March 4, 2014, Party Primaries and any runoff following therefrom;
- 10. Update on County Radio Communications System Sheriff Mayo;
- 11. Update on execution of contract with Justice Solutions on Law Enforcement Center Software and Customer Support Sheriff Mayo;
- 12. Presentation by Sheriff Mayo on 2013 audit of Sheriff's Seizure Account pursuant to Chapter 59, Texas Code of Criminal Procedure;
- 13. Report by Sheriff Mayo on Annual Jail Inspection by Texas Jail Commission;
- 14. Discussion of plans for attendance of V. G. Young Institute Conference in College Station in 2014;
- 15. FUTURE AGENDA ITEMS; AND;
- 16. ADJOURNMENT.

Dated this the 27th day of November, 2013

Mitchell G. Davenport, Judge of Coomissioners Court

I, the undersigned County Clerk, do hereby certify that the above Notice of Meeting of the above named Commissioners Court, is a true and correct copy of said Notice, and that I posted a true and correct copy of said Notice on the bulletin board at the Courthouse door of Jack County, Texas, at a place readily accessible to the general public at all times on the 27th day of November, 2013, and said Notice remained so posted continuously for at least 72 hours preceding the scheduled time of said meeting.

Dated this the 27th day of No	ovember, 2013	WILL STONERS COM
Danice R	benson.	E A + VI
Vanige Robinson, County Cle	rk of Jack County, Texas	
Ву:		
Deputy Clerk		COUNTY

MINUTES

On this the 2nd day of December, 2013 the Commissioners Court of Jack County, Texas met in Regular session at 10:10 a.m. with the following elected officials present:

Fearl F. Smith, Commissioner Pct. 1 James L Brock, Commissioner Pct. 2 James L. Cozart, Commissioner Pct. 3 Terry Ward, Commissioner Pct. 4 Mitchell G. Davenport, County Judge

FILED	FOR RECORD	
	OCLOCK	M

DEC 1 0 2013

JANICE ROBINSON, County Clerk JACK COUNTY, TEXAS

BY _____DEPUTY

PUBLIC FORUM

No members of the public spoke.

PAYMENT OF ACCOUNTS AND CLAIMS

All accounts and claims were submitted to the Court for approval. Those submitted were approved and entered into the computer of the County Treasurer.

Judge Davenport made a motion to pay all bills. Commissioner Brock seconded and the motion carried unanimously.

CONSENT AGENDA ITEMS

- (a) Approval of Minutes of November 8, 2013 and November 13, 2013;
- (b) Review and Acceptance of Treasurer's and Auditor's Monthly Report for period ending October 31, 2013;
- (c) Approval of Road Crossing by Atlas Barnett, LLC on Cocoa Cola Ranch Road in Precinct #1:
- (d) Approval of Road Crossing by Atlas Barnett, LLC on Brown Road in Precinct #3;
- (e) Approval of District Clerk's request to expend funding from her Records Management Records Preservation Fund (RMPF) in purchase of flat bed scanners and new computer;

Judge Davenport made a motion to approve the Consent Agenda items after removing item "b". Commissioner Ward seconded and the motion carried unanimously.

Commissioner Cozart made a motion to Table item "b" until Commissioner Smith has a chance to review this report. Commissioner Ward seconded and the motion carried unanimously.

PRECINCT OPERATIONS

Discussion of Commissioner Precinct Operations;

Commissioner Cozart requested that Judge Davenport write a letter to TxDot requesting 200 cubic yards of ground asphalt. He would like to put a request on the next agenda to consider accepting a donation from Kelly Mower.

COURTHOUSE INTERIOR REPAIR PROJECT 2013

Update on Courthouse Interior Repair Project 2013;

New window treatments have been installed at the top of the stairs leading from the second to third floor of the Courthouse. Danny Nash continues to work on repairs in the Extension Office.

REQUEST BY THE "PINK LADIES"

Approval of a request by the "Pink Ladies" to place repaired, decorative lighted holiday decorations on the Courthouse lawn;

Judy McRoberts was present as a representative for the "Pink Ladies" to answer any questions the Court might have.

Commissioner Cozart made a motion to allow the "Pink Ladies" to place the Holiday Decorations on the Courthouse lawn with guidance from Danny Nash to insure that no sprinkler heads or lines are damaged during the installation. Commissioner Smith seconded and the motion carried unanimously.

COURTHOUSE EXTERIOR CHRISTMAS LIGHTING

Update by County Judge for Christmas lighting for Courthouse exterior; Judge Davenport ordered gel paper in red and green to put over the outside spot lights around the Courthouse.

JOINT ELECTION SERVICES CONTRACT

Presentation by Count y Clerk on the Joint Election Services Contract on March 4, 2014 Party Primaries and any necessary runoff;

Commissioner Ward made a motion to approve contracting for a Joint Election. Commissioner Cozart seconded and the motion carried unanimously.

RADIO COMMUNICATIONS SYSTEM

Update on County Radio Communications System - Sheriff Mayo;

Sheriff Mayo answered some of the questions previously brought up by the Court.

JUSTICE SOLUTIONS / LAW ENFORCEMENT CENTER SOFTWARE
Update on execution of contract with Justice Solutions on Law Enforcement Center Software and
Customer Support – Sheriff Mayo;

County Attorney Brad Dixon will make contact with Justice Solutions about the contract to finalize an agreement.

SHERIFF'S SEIZURE ACCOUNT 2013 AUDIT

Presentation by Sheriff Mayo on 2013 Audit of Sheriff's Seizure Account pursuant to Chapter 59, Texas Code of Criminal Procedure;

Judge Davenport made a motion to accept the 2013 Audit of Sheriff's Seizure Account. Commissioner Brock seconded and the motion carried unanimously.

V. G. YOUNG INSTITUTE CONFERENCE 2014

Discussion of plans for attendance of V. G. Young Institute Conference in College Station in 2014;

Judge Davenport wanted an update from each Commissioner as to their plans for this conference. Each Commissioner has made a decision to get their required hours at other conferences.

ADJOURN

There being no further business motion was made by Judge Davenport to adjourn and seconded by Commissioner Brock. The motion carried unanimously.

Fearl F. Smith. Commissioner Pct. #1

James Brock, Commissioner Pct. #2

James L. Cozart, Commissioner Pct. #3

Terry Ward, Commissioner Pct. #4

Mitchell G. Davenport, County Judge

ATTEST:

Janige Robinson, County Clerk

FILED	FOR	RECORD	1
		O'CLOCK	Μ

APPLICATION FOR PERMIT TO CROSS COUNTY ROAD TO CONSTRUCT PIPELINE OR UTILITY

DEC 1 0 2013

THE STATE OF TEXAS COUNTY OF JACK	JANICE ROBINSON, COUNTY CIERK JACK COUNTY, TEXAS BYDEPUTY
NOW COMES - Atlas Barnett, LLC	, hereinafter called

NOW COMES - Atlas Barnett, LLC , hereinafter called Company, and respectfully makes this application to the Commissioners Court of Jack County, Texas, to grant unto the Company a permit for authorization to lay a pipeline or place a utility across and under the public roads of the County of Jack, State of Texas, conditioned as follows:

1. That said Company, in consideration for the grant by said County, does hereby agree that said pipeline/utility of the following description, crossing a county road in Precinct - 1_1__, Jack County, Texas, at a point hereinafter indicated, will be constructed in such a manner that the construction of same will not interfere with public travel, and that no construction will begin until the Commissioner of said precinct, his agents, or employee approves said location by an on-site inspection.

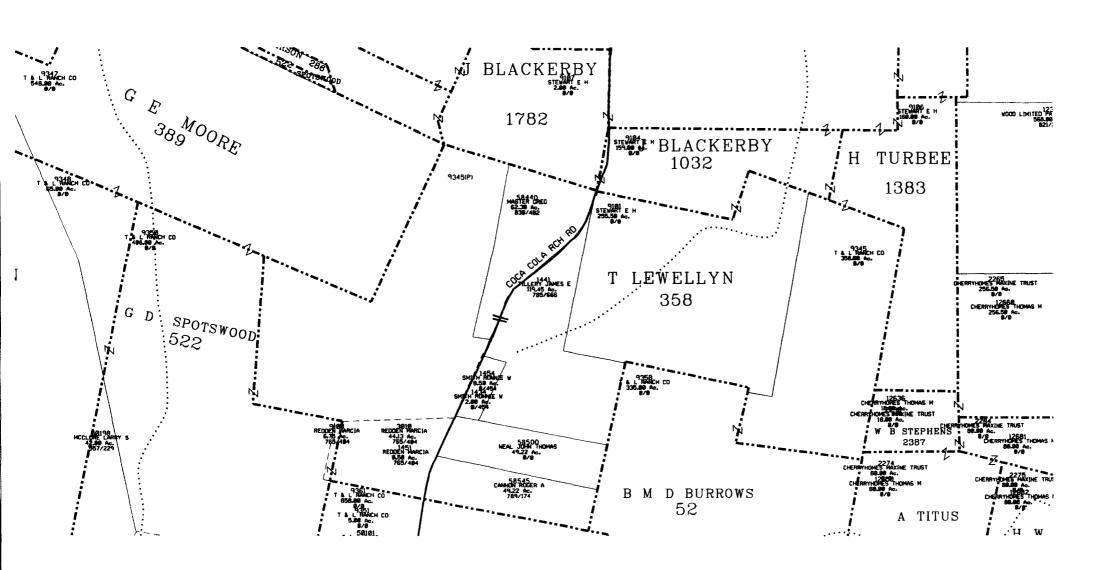
DESCRIPTION AND LOCATION (Map must be attached):


Temporary water line running along county road through J. Blackberry Survey, A-1032 and T. Lewellyn Survey, A-358, crossing under road through culvert in T. Lewellyn, A-358, on Coca Cola Ranch Road, Jack County, Texas.

- 2. The Company assures the County that it has obtained authorization, if any is required, from any landowners adjoining the crossing to cross whatever portion of their land, if any, lies beneath the roadway.
- 3. Such pipeline/utility shall be encased, so buried, covered, constructed and maintained as not to interfere with the use and occupancy of such roads by the public or the County. That a pipeline shall be buried to the depth of at least three (3) feet below the surface of the borrow ditch, that the pipeline/utility shall be situated no closer than three (3) feet from the edge of the roadway, and that the road will be restored at the time of construction to its original condition.
- 4. In the event it becomes necessary to build a Farm-to-Market Road or other road across such roads, it will become the duty of said the Company to adjust its pipeline with such construction without compensation from the County.
- 5. If said crossing is accomplished by crossing the traveled portion of said road, then the Company agrees it shall, that at its expense, bore under the road as its means of crossing and not cut or trench said road for a crossing. Said boring shall be at a depth of at least three (3) feet below the depth of the borrow ditch.
- 6. The Company shall fill and level ditches using appropriate fill material or gravel so as to return the road and/or borrow ditch in same condition as before construction so far as possible. Company shall remove any large rocks unearthed at construction at its expense.
- 7. The Company shall pay, at the time of application, the sum of \$500,000 for each crossing unto the Treasurer of Jack County, Texas. In the event that the permit is not granted, the application fee will be returned.

- 8. Said access herein granted may be assigned by the Company without further grant or procedure but grantee shall be bound by the same conditions.
- 9. In the event that the Company abandons its line, the Company shall remove its line from the roadway and this grant is vacated.
- 10. The Company is responsible to present this application to the Commissioner of the Precinct involved and obtain his signature evidencing the fact that he has seen the application and discussed the location with the Company. The Company shall then present the Application with the appropriate check to the County Judge's Office to then make arrangements for placing the matter on the Commissioners Court Agenda for approval.
- 11. The Company shall call the County Commissioner 48 hours prior to starting the actual work.

DATED THIS 25 day of November, 2013.			
Recommended by:	APPLICANT: Atlas Barnett, LLC		
	Phone No. 817-698-8000 -		
COMMISSIONER: PRECINCT # - APPROVED: Label - County Judge of Jack Co	By: By: Dy-		





FILED	FOR	RECORD	
		O'CLOCK	М

APPLICATION FOR PERMIT TO CROSS COUNTY ROAD TO CONSTRUCT PIPELINE OR UTILITY

DEC 0 2 2013

JANICE ROBINSON, County Clerk
JACK COUNTY, TEXAS
BY______DEPUTY

THE STATE OF TEXAS COUNTY OF JACK

conditioned as follows:

NOW COMES - Atlas Barnett, LLC hereinafter called Company, and respectfully makes this application to the Commissioners Court of Jack County, Texas, to grant unto the Company a permit for authorization to lay a pipeline or place a utility across and under the public roads of the County of Jack, State of Texas,

1. That said Company, in consideration for the grant by said County, does hereby agree that said pipeline/utility of the following description, crossing a county road in Precinct - 3, Jack County, Texas, at a point hereinafter indicated, will be constructed in such a manner that the construction of same will not interfere with public travel, and that no construction will begin until the Commissioner of said precinct, his agents, or employee approves said location by an on-site inspection.

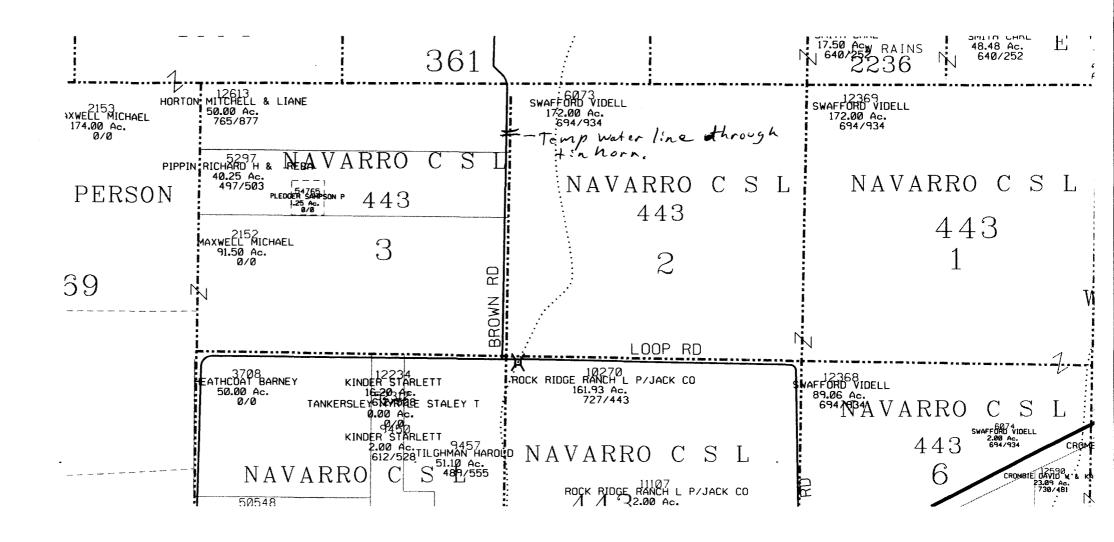
DESCRIPTION AND LOCATION (Map must be attached):

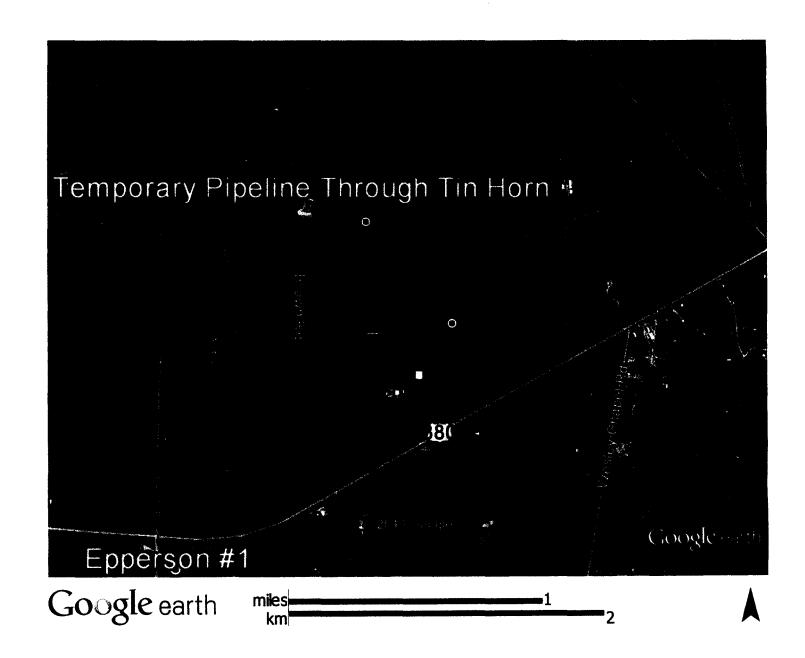
Temporary water pipe from Navarro County School Land Survey, A-443, Blk 3 through tin horn under Brown Road to Navarro County School Land Survey, A-443, Blk 2, North of Hwy 380 in Jack County, Texas.

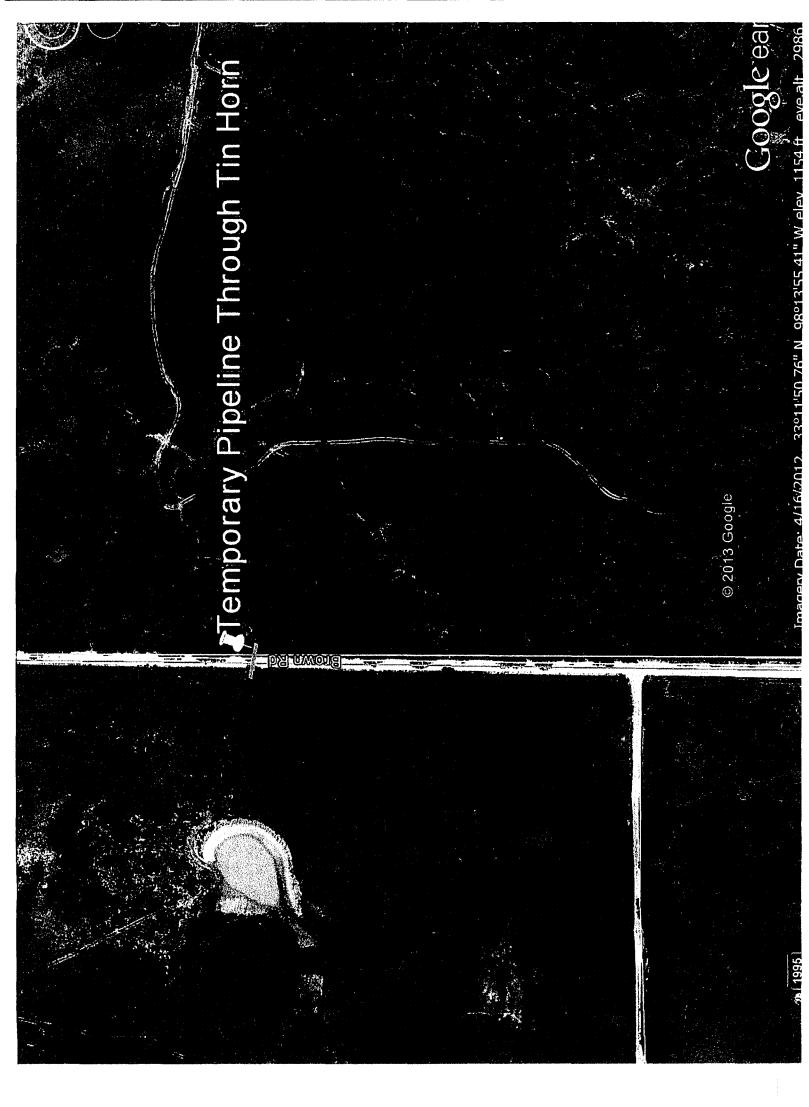
- 2. The Company assures the County that it has obtained authorization, if any is required, from any landowners adjoining the crossing to cross whatever portion of their land, if any, lies beneath the roadway.
- 3. Such pipeline/utility shall be encased, so buried, covered, constructed and maintained as not to interfere with the use and occupancy of such roads by the public or the County. That a pipeline shall be buried to the depth of at least three (3) feet below the surface of the borrow ditch, that the pipeline/utility shall be situated no closer than three (3) feet from the edge of the roadway, and that the road will be restored at the time of construction to its original condition.
- 4. In the event it becomes necessary to build a Farm-to-Market Road or other road across such roads, it will become the duty of said the Company to adjust its pipeline with such construction without compensation from the County.
- 5. If said crossing is accomplished by crossing the traveled portion of said road, then the Company agrees it shall, that at its expense, bore under the road as its means of crossing and not cut or trench said road for a crossing. Said boring shall be at a depth of at least three (3) feet below the depth of the borrow ditch.
- 6. The Company shall fill and level ditches using appropriate fill material or gravel so as to return the road and/or borrow ditch in same condition as before construction so far as possible. Company shall remove any large rocks unearthed at construction at its expense.
- 7. The Company shall pay, at the time of application, the sum of \$500,000 for each crossing unto the Treasurer of Jack County, Texas. In the event that the permit is not granted, the application fee will be returned.

- 8. Said access herein granted may be assigned by the Company without further grant or procedure but grantee shall be bound by the same conditions.
- 9. In the event that the Company abandons its line, the Company shall remove its line from the roadway and this grant is vacated.
- 10. The Company is responsible to present this application to the Commissioner of the Precinct involved and obtain his signature evidencing the fact that he has seen the application and discussed the location with the Company. The Company shall then present the Application with the appropriate check to the County Judge's Office to then make arrangements for placing the matter on the Commissioners Court Agenda for approval.
- 11. The Company shall call the County Commissioner 48 hours prior to starting the actual work.

DATED THIS _ f day of November	<u>er</u> , 2013.
Recommended by:	APPLICANT: Atlas Barnett, CLC Phone No. 817-665-8835
COMMISSIONER: PRECINCT # APPROVED:County Judge of Jack County	By: Bri H







November 26, 2013

FILED FOR RECORD _O'CLOCK__

The Honorable Mitchell Davenport **Jack County Judge** 100 N. Main St., Ste. 206 Jacksboro, Texas 76458-1746

DEC 0 7 5013		
JANICE ROBINSON, County Clerk JACK COUNTY, TEXAS		
BY	DEPUTY	

Dear Judge Davenport:

As you know, with the increase in oil and gas production, the 83rd Legislature included a \$225 million supplemental appropriation in House Bill 1025 (HB 1025) to help repair or improve county roads in areas affected by energy-sector activities. This funding will enable affected counties to apply for and obtain grants through the Texas Department of Transportation (TxDOT). Senate Bill 1747 (SB 1747) outlines the requirements for counties to be eligible for funding authorized under HB 1025. The Texas Transportation Commission has adopted rules in order for TxDOT to administer the program.

As outlined in SB 1747 and TxDOT rules, grant funding will be distributed to each county according to the following formula: 20% according to weight tolerance permits, 20% according to oil and gas production taxes, 50% according to well completions, and 10% according to volume of oil and gas waste injected. The methodology and data used to develop the allocations under the formula were determined by the Texas Department of Motor Vehicles, the Texas Comptroller of Public Accounts, and the Railroad Commission of Texas respectively.

The estimated allocations for each county in the state, assuming all 254 counties will be eligible and apply, are provided as part of the NOTICE OF REQUEST FOR APPLICATIONS FOR COUNTY TRANSPORTATION INFRASTRUCTURE FUND GRANT PROGRAM included with this letter. Actual grant awards may vary from the estimate. Accordingly, it is estimated that Jack County is eligible for a minimum grant award of: \$1,266,152.00. The total grant award to your county will not be known until the application period closes and all applications are reviewed by TxDOT. TxDOT will then provide a written notice to each applicant that states the amount of the grant awarded. TxDOT will begin accepting online applications on Friday, February 7, 2014. The application period will end Friday, February 14, 2014.

OUR GOALS

MAINTAIN A SAFE SYSTEM • ADDRESS CONGESTION • CONNECT TEXAS COMMUNITIES • BEST IN CLASS STATE AGENCY

An Equal Opportunity Employer

If you need additional information please contact Trent Thomas, Deputy Director in our State Legislative Affairs Office, at (512) 463-6397 or via e-mail at Trent.Thomas@txdot.gov.

Sincerely,

Phil Wilson

Executive Director

cc: Texas Transportation Commission

John A. Barton, P.E., Deputy Executive Director, TxDOT

Trent Thomas, State Legislative Affairs, TxDOT

ENCLOSURES:

- 1. NOTICE OF REQUEST FOR APPLICATIONS FOR COUNTY TRANSPORTATION INFRASTRUCTURE FUND GRANT PROGRAM;
- 2. Estimated allocation for each county in the state (estimate assumes all 254 counties will be eligible and apply); and
- 3. List of economically disadvantaged counties.

NOTIFICATION

NOTICE OF REQUEST FOR APPLICATIONS FOR COUNTY TRANSPORTATION INFRASTRUCTURE FUND GRANT PROGRAM

On November 21, 2013, by minute order No. 113766, the Texas Transportation Commission (commission) adopted rules, codified as Title 43 Texas Administrative Code §§15.180 – 15.197 (rules), that prescribe the policies and procedures governing the Texas Department of Transportation's (TxDOT) implementation of the county transportation infrastructure fund grant program (program) under Transportation Code, Chapter 256, Subchapter C. Pursuant to the program, TxDOT will administer a grant program using the transportation infrastructure fund and provide funding to eligible counties for transportation infrastructure projects located in areas of the state affected by increased oil and gas production.

On November 21, 2013, by minute order No. 113773, the commission specified the first period of time in fiscal year 2014 for submission of grant applications for the program, and the total amount of grant money available for the designated period.

This NOTICE OF REQUEST FOR APPLICATIONS is being sent to the county judge of each county in the state pursuant to the rules and commission minute order. Applications are required to be submitted online at http://www.txdot.gov/government/funding/county-fund.html. The program application, a copy of this notice, and all other information for the program is also available on the above website. The following information and enclosures are provided to each county:

APPLICATION PERIOD: February 7, 2014 - February 14, 2014.

Any application submitted before February 7, 2014, will be deemed received by TxDOT on February 7, 2014 for purposes of TxDOT's review timeline under the applicable statute and rules.

NO application will be accepted after February 14, 2014.

ESTIMATED GRANT FUNDS AVAILABLE: \$224,500,000

ENCLOSURES:

- 1. Estimated allocation for each county in the state.

 Estimate assumes all 254 counties will be eligible and apply; actual grant awards may vary from the estimate.
- 2. List of "economically disadvantaged counties." Determined pursuant to Transportation Code, § 222.053.

ESTIMATED ALLOCATION BY COUNTY

County		т-	Estimated
County County Anderson County \$ 314,577 Andrews County \$ 8,728,649 Angelina County \$ 210,065 Aransas County \$ 241,934 Archer County \$ 875,951 Armstrong County \$ 134,887 Atascosa County \$ 1,948,702 Austin County \$ 386,895 Bailey County \$ 131,517 Bastrop County \$ 138,704 Baylor County \$ 198,542 Bee County \$ 755,175 Bell County \$ 170,085 Bexar County \$ 473,626 Blanco County \$ 191,289 Bowie County \$ 136,568 Brazoria County \$ 1,025,828 Brazoria County \$ 1,025,828 Brazoria County \$ 94,138 Briscoe County \$ 10,154 Brows Er County <th></th> <th>•</th> <th></th>		•	
Anderson County \$ 314,577 Andrews County \$ 8,728,649 Angelina County \$ 210,065 Aransas County \$ 241,934 Archer County \$ 875,951 Armstrong County \$ 134,887 Atascosa County \$ 1,948,702 Austin County \$ 386,895 Bailey County \$ 123,360 Bandera County \$ 131,517 Bastrop County \$ 138,542 Bee County \$ 170,085 Bexar County \$ 170,085 Bexar County \$ 170,085 Bexar County \$ 191,289 Bowie County \$ 191,289 Bowie County \$ 191,289 Bowie County \$ 136,568 Brazoria County \$ 1,025,828 Brazos County \$ 1,025,828 Brazos County \$ 110,154 Briscoe County \$ 365,446 Brown County \$ 363,446 Burnet County \$ 383,603 Caldwell County \$ 222,768 Caldwell County \$ 222,768 Caldwell County \$ 363,444 Camp County \$ 149,708 Carson Count	County		
Andrews County \$ 8,728,649 Angelina County \$ 210,065 Aransas County \$ 241,934 Archer County \$ 875,951 Armstrong County \$ 1,948,702 Austin County \$ 134,887 Atascosa County \$ 1,948,702 Austin County \$ 123,360 Bandera County \$ 131,517 Bastrop County \$ 198,542 Bee County \$ 1755,175 Bell County \$ 170,085 Bexar County \$ 170,085 Bexar County \$ 191,289 Bowle County \$ 191,289 Bowle County \$ 191,289 Bowle County \$ 1,025,828 Brazos County \$ 1,025,828 Brazos County \$ 1,025,828 Brazos County \$ 1,025,828 Brown County \$ 110,154 Brown County \$ 365,446 Burnet County \$ 363,446 Burnet County \$ 363,603 Calhoun County \$ 222,768 Caldwell County \$ 222,768 Carson County \$ 149,708 Carson County		18	
Angelina County \$ 210,065 Aransas County \$ 241,934 Archer County \$ 875,951 Armstrong County \$ 1,948,702 Austin County \$ 386,895 Bailey County \$ 123,360 Bandera County \$ 131,517 Bastrop County \$ 238,704 Baylor County \$ 198,542 Bee County \$ 755,175 Bell County \$ 170,085 Bexar County \$ 170,085 Bexar County \$ 129,281 Borden County \$ 172,682 Bosque County \$ 191,289 Bowle County \$ 136,568 Brazoria County \$ 1,025,828 Brezoria County \$ 1,025,828 Brewster County \$ 94,138 Briscoe County \$ 110,154 Brooks County \$ 94,138 Briscoe County \$ 136,452 Burnet County \$ 363,446 Burnet County \$ 365,446 Burnet County \$ 363,403 Burnet County \$ 361,803 Calidwell			
Aransas County \$ 241,934 Archer County \$ 875,951 Armstrong County \$ 134,887 Atascosa County \$ 1,948,702 Austin County \$ 386,895 Bailey County \$ 123,360 Bandera County \$ 131,517 Bastrop County \$ 238,704 Baylor County \$ 198,542 Bee County \$ 755,175 Bell County \$ 170,085 Bexar County \$ 170,085 Bexar County \$ 172,682 Blanco County \$ 191,289 Bowie County \$ 191,289 Bowie County \$ 136,568 Brazoria County \$ 1,025,828 Brazoria County \$ 1,025,828 Brazoria County \$ 94,138 Briscoe County \$ 94,138 Briscoe County \$ 94,138 Briscoe County \$ 933,323 Burleson County \$ 365,446 Burnet County \$ 365,446 Burnet County \$ 294,100 Calidahan County \$ 294,100 Calid			
Archer County \$ 875,951 Armstrong County \$ 134,887 Atascosa County \$ 1,948,702 Austin County \$ 386,895 Bailey County \$ 123,360 Bandera County \$ 131,517 Bastrop County \$ 198,542 Bee County \$ 755,175 Bell County \$ 170,085 Bexar County \$ 172,682 Borden County \$ 727,682 Bosque County \$ 191,289 Bowie County \$ 1,025,828 Brazoria County \$ 1,025,828 Brazoria County \$ 1,025,828 Brazoria County \$ 94,138 Briscoe County \$ 94,138 Briscoe County \$ 94,138 Brown County \$ 303,323 Burleson County \$ 365,446 Burnet County \$ 365,446 Burnet County \$ 365,446 Burnet County \$ 294,100 Calidwell County \$ 294,100 Calidahan County \$ 294,100 Calidahan County \$ 361,803 <t< td=""><td></td><td></td><td></td></t<>			
Armstrong County \$ 134,887 Atascosa County \$ 1,948,702 Austin County \$ 386,895 Bailey County \$ 123,360 Bandera County \$ 131,517 Bastrop County \$ 198,542 Bee County \$ 170,085 Bear County \$ 170,085 Bexar County \$ 170,085 Bexar County \$ 129,281 Borden County \$ 199,281 Borden County \$ 191,289 Bowie County \$ 1,025,828 Brazoria County \$ 1,025,828 Brazoria County \$ 110,154 Briscoe County \$ 303,323 Burleson County \$ 365,446 Burnet County \$ 365,446 Burnet County \$ 383,603 Calhoun County \$ 222,768 Caldwell County \$ 222,768 Cameron County \$ 361,803 Carson County \$ 134,626 Chambers County \$ 134,708 Carson County \$ 134,708 Carson County \$ 134,626 Chambers County \$ 134,626 Chambers County \$ 134,626 Conal County \$ 352,505 Cochran County \$ 124,217 Clay County \$ 352,505 Cochran County \$ 127,71,491 Coleman County \$ 127,71,491 Coleman County \$ 127,71,491 Coleman County \$ 127,71,491 Coleman County \$ 134,622 Collin County \$ 134,622 Collin County \$ 134,622 Collin County \$ 134,622 Collin County \$ 153,183 Concho County \$ 170,630 Culberson County \$ 170,630 Culberson County \$ 170,630 Culberson County \$ 1,259,387 Coryell County \$ 1,259,387		Š	
Atascosa County \$ 1,948,702 Austin County \$ 386,895 Bailey County \$ 123,360 Bandera County \$ 238,704 Bastrop County \$ 198,542 Bee County \$ 755,175 Bell County \$ 170,085 Bexar County \$ 473,626 Blanco County \$ 129,281 Borden County \$ 191,289 Bowie County \$ 191,289 Bowie County \$ 191,289 Bowie County \$ 1,025,828 Brazoria County \$ 1,025,828 Brazoria County \$ 10,25,828 Brazoria County \$ 110,154 Brooks County \$ 110,154 Brooks County \$ 110,154 Brooks County \$ 136,458 Brown County \$ 303,323 Burles County \$ 365,446			
Austin County \$ 386,895 Bailey County \$ 123,360 Bandera County \$ 131,517 Bastrop County \$ 238,704 Baylor County \$ 198,542 Bee County \$ 1755,175 Bell County \$ 170,085 Bexar County \$ 170,085 Bexar County \$ 129,281 Borden County \$ 129,281 Borden County \$ 191,289 Bowie County \$ 1,025,828 Brazoria County \$ 1,025,828 Brazoria County \$ 1,025,828 Brazors County \$ 1,025,828 Brazos County \$ 1,025,828 Brewster County \$ 94,138 Briscoe County \$ 110,154 Brooks County \$ 303,323 Burleson County \$ 365,446 Burnet County \$ 365,446 Burnet County \$ 365,446 Burnet County \$ 294,100 Callahan County \$ 294,100 Callahan County \$ 208,344 Camp County \$ 149,708 Carson County \$ 136,803 Carson County \$ 136,803 Cass County \$ 134,626 Chambers County \$ 134,626 Chambers County \$ 370,167 Childress County \$ 124,217 Clay County \$ 357,008 Coke County \$ 370,167 Childress County \$ 124,217 Clay County \$ 357,008 Coke County \$ 127,708 Coleman County \$ 223,119 Collingsworth \$ 146,687 Colorado County \$ 125,310 Condal County \$ 126,85,999 Crockett County \$ 1,003,409 Condal County \$ 1,003,409 Callam County \$ 1,003,409 Condal C			
Bailey County \$ 123,360 Bandera County \$ 131,517 Bastrop County \$ 238,704 Baylor County \$ 198,542 Bee County \$ 755,175 Bell County \$ 170,085 Bear County \$ 170,085 Bear County \$ 129,281 Borden County \$ 129,281 Borden County \$ 191,289 Bowie County \$ 1,025,828 Brazoria County \$ 1,01,54 Brown County \$ 303,323 Burleson County \$ 365,446 Burnet County \$ 365,446 Burnet County \$ 294,100 Callahan County \$ 294,100 Callahan County \$ 294,100 Callahan County \$ 208,344 Camp County \$ 149,708 Carson County \$ 136,803 Casc County \$ 134,626 Chambers County \$ 134,626 Chambers County \$ 137,0167 Childress County \$ 377,1491 Cherokee County \$ 377,1491 Cherokee County \$ 370,167 Childress County \$ 124,217 Clay County \$ 352,505 Cochran County \$ 223,119 Coleman County \$ 223,119 Collingsworth \$ 146,687 Colorado County \$ 134,223 Concho County \$ 134,223 Concho County \$ 134,223 Concho County \$ 134,223 Concho County \$ 1,259,387 Coryell County \$ 1,259,38			
Bandera County \$ 131,517 Bastrop County \$ 238,704 Baylor County \$ 198,542 Bee County \$ 755,175 Bell County \$ 170,085 Bexar County \$ 473,626 Blanco County \$ 727,682 Borden County \$ 191,289 Bowie County \$ 136,568 Brazoria County \$ 1,025,828 Brazoria County \$ 94,138 Briscoe County \$ 110,154 Brooks County \$ 464,458 Brown County \$ 303,323 Burleson County \$ 365,446 Burnet County \$ 983,603 Caldwell County \$ 294,100 Callour County \$ 294,100 Calloun County \$ 294,100 Carson County \$ 208,344 Camp County \$ 23,40 Camp County <td></td> <td></td> <td></td>			
Baylor County \$ 198,542 Bee County \$ 755,175 Bell County \$ 170,085 Bexar County \$ 473,626 Blanco County \$ 129,281 Borden County \$ 727,682 Bosque County \$ 191,289 Bowie County \$ 136,568 Brazoria County \$ 1,025,828 Brazos County \$ 573,625 Brewster County \$ 94,138 Briscoe County \$ 110,154 Brooks County \$ 464,458 Brown County \$ 303,323 Burleson County \$ 365,446 Burnet County \$ 136,452 Caldwell County \$ 983,603 Calhoun County \$ 294,100 Callahan County \$ 294,100 Callahan County \$ 208,344 Camp County \$ 149,708 Carson County \$ 149,708 Carson County \$ 134,626 Chambers County \$ 134,626 Chambers County \$ 134,626 Chambers County \$ 37,0167 Childress		\$	131,517
Bee County \$ 755,175 Bell County \$ 170,085 Bexar County \$ 473,626 Blanco County \$ 129,281 Borden County \$ 727,682 Bosque County \$ 191,289 Bowie County \$ 1,025,828 Brazoria County \$ 573,625 Brewster County \$ 94,138 Briscoe County \$ 110,154 Brooks County \$ 464,458 Brown County \$ 303,323 Burleson County \$ 365,446 Burnet County \$ 365,446 Burnet County \$ 983,603 Caldwell County \$ 983,603 Caldwell County \$ 294,100 Callahan County \$ 222,768 Cameron County \$ 208,344 Camp County \$ 149,708 Carson County \$ 149,708 Carson County \$ 182,726 Castro County \$ 134,626 Chambers County \$ 71,491 Cherokee County \$ 771,491 Cherokee County \$ 370,008 Coke County	Bastrop County		
Bell County \$ 170,085 Bexar County \$ 473,626 Blanco County \$ 129,281 Borden County \$ 727,682 Bosque County \$ 191,289 Bowie County \$ 1,025,828 Brazoria County \$ 1,025,828 Brazos County \$ 94,138 Briscoe County \$ 110,154 Brooks County \$ 464,458 Brown County \$ 303,323 Burleson County \$ 365,446 Burnet County \$ 136,452 Caldwell County \$ 983,603 Calhoun County \$ 294,100 Callahan County \$ 294,100 Callahan County \$ 294,100 Callahan County \$ 294,100 Cameron County \$ 283,603 Castro County \$ 149,708 Carson County \$ 149,708 Carson County \$ 149,708 Castro County \$ 134,626 Chambers County \$ 71,491 Cherokee County \$ 771,491 Cherokee County \$ 370,008 Cok			
Bexar County \$ 473,626 Blanco County \$ 129,281 Borden County \$ 727,682 Bosque County \$ 191,289 Bowie County \$ 1,025,828 Brazoria County \$ 1,025,828 Brazos County \$ 573,625 Brewster County \$ 94,138 Briscoe County \$ 110,154 Brooks County \$ 464,458 Brown County \$ 303,323 Burleson County \$ 365,446 Burnet County \$ 136,452 Caldwell County \$ 983,603 Calhoun County \$ 294,100 Callahan County \$ 222,768 Cameron County \$ 208,344 Camp County \$ 149,708 Carson County \$ 149,708 Carson County \$ 182,726 Chambers County \$ 134,626 Chambers County \$ 771,491 Cherokee County \$ 370,167 Childress County \$ 370,167 Childress County \$ 37,008 Cocker County \$ 37,008			
Blanco County \$ 129,281 Borden County \$ 727,682 Bosque County \$ 191,289 Bowie County \$ 1,025,828 Brazoria County \$ 1,025,828 Brazos County \$ 573,625 Brewster County \$ 94,138 Briscoe County \$ 110,154 Brooks County \$ 464,458 Brown County \$ 303,323 Burleson County \$ 365,446 Burnet County \$ 136,452 Caldwell County \$ 983,603 Calloun County \$ 294,100 Callahan County \$ 222,768 Cameron County \$ 208,344 Camp County \$ 149,708 Carson County \$ 149,708 Carson County \$ 182,726 Castro County \$ 134,626 Castro County \$ 134,626 Chambers County \$ 771,491 Cherokee County \$ 370,167 Childress County \$ 370,167 Childress County \$ 537,008 Coke County \$ 537,008 C	Bell County		
Borden County \$ 727,682 Bosque County \$ 191,289 Bowie County \$ 136,568 Brazoria County \$ 1,025,828 Brazos County \$ 573,625 Brewster County \$ 94,138 Briscoe County \$ 110,154 Brooks County \$ 464,458 Brown County \$ 303,323 Burleson County \$ 365,446 Burnet County \$ 136,452 Caldwell County \$ 983,603 Calhoun County \$ 294,100 Callahan County \$ 208,344 Cameron County \$ 208,344 Camp County \$ 149,708 Carson County \$ 149,708 Carson County \$ 361,803 Cass County \$ 182,726 Castro County \$ 134,626 Chambers County \$ 771,491 Cherokee County \$ 771,491 Cherokee County \$ 370,167 Childress County \$ 537,008 Cocker County \$ 537,008 Coke County \$ 537,008 Colin			
Bosque County \$ 191,289 Bowie County \$ 136,568 Brazoria County \$ 1,025,828 Brazos County \$ 573,625 Brewster County \$ 94,138 Briscoe County \$ 110,154 Brooks County \$ 464,458 Brown County \$ 303,323 Burleson County \$ 365,446 Burnet County \$ 983,603 Caldwell County \$ 983,603 Calloun County \$ 294,100 Calloun County \$ 294,100 Calloun County \$ 208,344 Cameron County \$ 208,344 Camp County \$ 149,708 Carson County \$ 361,803 Cass County \$ 182,726 Castro County \$ 134,626 Chambers County \$ 771,491 Cherokee County \$ 771,491 Cherokee County \$ 370,167 Childress County \$ 124,217 Clay County \$ 537,008 Coke County \$ 537,008 Coke County \$ 11,007 Coleman Cou	Blanco County		
Bowie County \$ 136,568 Brazoria County \$ 1,025,828 Brazos County \$ 573,625 Brewster County \$ 94,138 Briscoe County \$ 110,154 Brooks County \$ 464,458 Brown County \$ 303,323 Burleson County \$ 365,446 Burnet County \$ 983,603 Caldwell County \$ 983,603 Calhoun County \$ 294,100 Callahan County \$ 222,768 Cameron County \$ 208,344 Camp County \$ 149,708 Carson County \$ 149,708 Carson County \$ 361,803 Castro County \$ 134,626 Chambers County \$ 771,491 Cherokee County \$ 370,167 Childress County \$ 370,167 Childress County \$ 370,08 Cockeran County \$ 352,505 Cochran County \$ 370,08 Coke County \$ 11,107 Coleman County \$ 23,119 Collingsworth \$ 146,687 Col			
Brazoria County \$ 1,025,828 Brazos County \$ 573,625 Brewster County \$ 94,138 Briscoe County \$ 110,154 Brooks County \$ 464,458 Brown County \$ 303,323 Burleson County \$ 365,446 Burnet County \$ 983,603 Caldwell County \$ 983,603 Calhoun County \$ 294,100 Callahan County \$ 222,768 Cameron County \$ 208,344 Camp County \$ 149,708 Carson County \$ 361,803 Cass County \$ 182,726 Castro County \$ 134,626 Chambers County \$ 771,491 Cherokee County \$ 370,167 Childress County \$ 370,167 Childress County \$ 352,505 Cochran County \$ 537,008 Coke County \$ 537,008 Coke County \$ 537,008 Collin County \$ 223,119 Collingsworth \$ 146,687 Colorado County \$ 17,256 Coma			
Brazos County \$ 573,625 Brewster County 94,138 Briscoe County \$ 110,154 Brooks County \$ 464,458 Brown County \$ 303,323 Burleson County \$ 365,446 Burnet County \$ 136,452 Caldwell County \$ 983,603 Calhoun County \$ 294,100 Callahan County \$ 222,768 Cameron County \$ 208,344 Camp County \$ 149,708 Carson County \$ 361,803 Castro County \$ 134,626 Chambers County \$ 771,491 Cherokee County \$ 370,167 Childress County \$ 370,167 Childress County \$ 352,505 Cockeran County \$ 537,008 Coke County \$ 352,505 Cocker County \$ 370,206 Collingsworth \$ 146,687 Colorado County \$ 370,206 Comal County \$ 153,183 Concho County \$ 153,183 Concke County \$ 153,183 Conck			136,568
Brewster County \$ 94,138 Briscoe County \$ 110,154 Brooks County \$ 464,458 Brown County \$ 303,323 Burleson County \$ 365,446 Burnet County \$ 136,452 Caldwell County \$ 983,603 Calhoun County \$ 294,100 Callahan County \$ 222,768 Cameron County \$ 208,344 Camp County \$ 149,708 Carson County \$ 361,803 Cass County \$ 182,726 Castro County \$ 771,491 Cherokee County \$ 370,167 Childress County \$ 370,167 Childress County \$ 352,505 Cochran County \$ 537,008 Coke County \$ 537,008 Coke County \$ 124,217 Coleman County \$ 370,206 Collin County \$ 223,119 Collin County \$ 123,107 Collin County \$ 146,687 Colorado County \$ 134,223 Coryell County \$ 134,223 Coryell			1,025,828
Briscoe County \$ 110,154 Brooks County \$ 464,458 Brown County \$ 303,323 Burleson County \$ 365,446 Burnet County \$ 136,452 Caldwell County \$ 983,603 Calhoun County \$ 294,100 Callahan County \$ 208,344 Cameron County \$ 149,708 Carson County \$ 361,803 Cass County \$ 182,726 Castro County \$ 134,626 Chambers County \$ 771,491 Cherokee County \$ 370,167 Childress County \$ 370,167 Childress County \$ 352,505 Cochran County \$ 537,008 Coke County \$ 537,008 Coke County \$ 124,217 Collingsworth \$ 123,119 Collingsworth \$ 142,862 Colling County \$ 233,119 Collingsworth \$ 146,687 Colorad County \$ 173,183 Concho County \$ 153,183 Concho County \$ 153,183 Corcke			
Brooks County \$ 464,458 Brown County \$ 303,323 Burleson County \$ 365,446 Burnet County \$ 136,452 Caldwell County \$ 983,603 Calhoun County \$ 294,100 Callahan County \$ 222,768 Cameron County \$ 208,344 Camp County \$ 149,708 Carson County \$ 361,803 Cass County \$ 134,626 Chambers County \$ 771,491 Cherokee County \$ 370,167 Childress County \$ 370,167 Childress County \$ 352,505 Cochran County \$ 537,008 Coke County \$ 537,008 Coke County \$ 511,107 Coleman County \$ 412,862 Collin County \$ 223,119 Collingsworth \$ 146,687 Colorado County \$ 370,206 Comal County \$ 153,183 Concho County \$ 153,183 Concho County \$ 153,183 Concke County \$ 1,259,387 Coryell			
Brown County \$ 303,323 Burleson County \$ 365,446 Burnet County \$ 136,452 Caldwell County \$ 983,603 Calhoun County \$ 294,100 Callahan County \$ 222,768 Cameron County \$ 208,344 Camp County \$ 149,708 Carson County \$ 361,803 Cass County \$ 182,726 Castro County \$ 771,491 Cherokee County \$ 370,167 Childress County \$ 370,167 Childress County \$ 352,505 Cochran County \$ 537,008 Coke County \$ 537,008 Coke County \$ 511,107 Coleman County \$ 412,862 Collin County \$ 223,119 Collingsworth \$ 146,687 Colorado County \$ 370,206 Comal County \$ 153,183 Concho County \$ 153,310 Cooke County \$ 1,259,387 Coryell County \$ 1,259,387 Coryell County \$ 1,893,656 Cros			
Burleson County \$ 365,446 Burnet County \$ 136,452 Caldwell County \$ 983,603 Calhoun County \$ 294,100 Callahan County \$ 222,768 Cameron County \$ 208,344 Camp County \$ 149,708 Carson County \$ 361,803 Cass County \$ 182,726 Castro County \$ 771,491 Cherokee County \$ 370,167 Childress County \$ 370,167 Childress County \$ 352,505 Cochran County \$ 537,008 Coke County \$ 537,008 Coke County \$ 511,107 Coleman County \$ 412,862 Collin County \$ 223,119 Collingsworth \$ 146,687 Colorado County \$ 192,727 Comal County \$ 153,183 Conche County \$ 153,183 Conche County \$ 1,259,387 Coryell County \$ 1,259,387 Coryell County \$ 1,259,387 Coryell County \$ 1,893,656 <td< td=""><td></td><td></td><td></td></td<>			
Burnet County \$ 136,452 Caldwell County \$ 983,603 Calhoun County \$ 294,100 Callahan County \$ 222,768 Cameron County \$ 208,344 Camp County \$ 149,708 Carson County \$ 361,803 Cass County \$ 182,726 Castro County \$ 771,491 Cherokee County \$ 370,167 Childress County \$ 370,167 Childress County \$ 352,505 Cochran County \$ 537,008 Coke County \$ 511,107 Coleman County \$ 412,862 Collin County \$ 223,119 Collingsworth \$ 146,687 Colorado County \$ 370,206 Comal County \$ 153,183 Concho County \$ 153,183 Concho County \$ 1,259,387 Coryell County \$ 1,259,387 Coryell County \$ 1,259,387 Coryell County \$ 1,893,656 Crosby County \$ 705,630 Cuiberson County \$ 1,893,656			
Caldwell County \$ 983,603 Calhoun County \$ 294,100 Callahan County \$ 222,768 Cameron County \$ 208,344 Camp County \$ 149,708 Carson County \$ 361,803 Cass County \$ 182,726 Castro County \$ 771,491 Cherokee County \$ 370,167 Childress County \$ 370,167 Childress County \$ 352,505 Cochran County \$ 537,008 Coke County \$ 511,107 Coleman County \$ 412,862 Collin County \$ 223,119 Collingsworth \$ 146,687 Colorado County \$ 370,206 Comal County \$ 192,727 Comal County \$ 153,183 Concho County \$ 153,183 Concho County \$ 1,259,387 Coryell County \$ 1,259,387 Coryell County \$ 130,931 Crane County \$ 2,685,999 Crockett County \$ 705,630 Cuiberson County \$ 73,302			
Calhoun County \$ 294,100 Callahan County \$ 222,768 Cameron County \$ 208,344 Camp County \$ 149,708 Carson County \$ 361,803 Cass County \$ 182,726 Castro County \$ 134,626 Chambers County \$ 771,491 Cherokee County \$ 370,167 Childress County \$ 124,217 Clay County \$ 352,505 Cochran County \$ 537,008 Coke County \$ 511,107 Coleman County \$ 412,862 Collin County \$ 223,119 Collingsworth \$ 146,687 Colorado County \$ 370,206 Comal County \$ 192,727 Comanche County \$ 153,183 Concho County \$ 153,183 Concho County \$ 1,259,387 Coryell County \$ 1,259,387 Coryell County \$ 1,259,387 Coryell County \$ 1,893,656 Crosby County \$ 705,630 Cuiberson County \$ 1,893,656 <			083 603
Callahan County \$ 222,768 Cameron County \$ 208,344 Camp County \$ 149,708 Carson County \$ 361,803 Cass County \$ 182,726 Castro County \$ 134,626 Chambers County \$ 771,491 Cherokee County \$ 370,167 Childress County \$ 124,217 Clay County \$ 352,505 Cochran County \$ 537,008 Coke County \$ 511,107 Coleman County \$ 412,862 Collin County \$ 223,119 Collingsworth \$ 146,687 Colorado County \$ 370,206 Comal County \$ 153,183 Concho County \$ 153,183 Concho County \$ 153,183 Corcho County \$ 1,259,387 Coryell County \$ 134,223 Cottle County \$ 134,223 Cottle County \$ 1,893,656 Crosby County \$ 705,630 Cuiberson County \$ 73,302 Dallam County \$ 140,413 Dallas Co			
Cameron County \$ 208,344 Camp County \$ 149,708 Carson County \$ 361,803 Cass County \$ 182,726 Castro County \$ 134,626 Chambers County \$ 771,491 Cherokee County \$ 370,167 Childress County \$ 124,217 Clay County \$ 352,505 Cochran County \$ 537,008 Coke County \$ 511,107 Coleman County \$ 412,862 Collin County \$ 223,119 Collingsworth \$ 146,687 Colorado County \$ 370,206 Comal County \$ 192,727 Comanche County \$ 153,183 Concho County \$ 215,310 Cooke County \$ 1,259,387 Coryell County \$ 134,223 Cottle County \$ 130,931 Crane County \$ 2,685,999 Crockett County \$ 705,630 Cuiberson County \$ 73,302 Dallam County \$ 140,413 Dallas County \$ 1,003,409 Deaf Sm			
Camp County \$ 149,708 Carson County \$ 361,803 Cass County \$ 182,726 Castro County \$ 134,626 Chambers County \$ 771,491 Cherokee County \$ 370,167 Childress County \$ 124,217 Clay County \$ 352,505 Cochran County \$ 537,008 Coke County \$ 511,107 Coleman County \$ 412,862 Collin County \$ 223,119 Collingsworth \$ 146,687 Colorado County \$ 370,206 Comal County \$ 192,727 Comal County \$ 153,183 Concho County \$ 153,183 Concho County \$ 1,259,387 Coryell County \$ 1,259,387 Coryell County \$ 134,223 Cottle County \$ 130,931 Crane County \$ 2,685,999 Crockett County \$ 705,630 Cuiberson County \$ 73,302 Dallam County \$ 140,413 Dallas County \$ 1,003,409 Deaf Sm			
Carson County \$ 361,803 Cass County \$ 182,726 Castro County \$ 134,626 Chambers County \$ 771,491 Cherokee County \$ 370,167 Childress County \$ 124,217 Clay County \$ 352,505 Cochran County \$ 537,008 Coke County \$ 511,107 Coleman County \$ 412,862 Collin County \$ 223,119 Collingsworth \$ 146,687 Colorado County \$ 370,206 Comal County \$ 192,727 Comanche County \$ 153,183 Concho County \$ 1,259,387 Coryell County \$ 1,259,387 Coryell County \$ 134,223 Cottle County \$ 130,931 Crane County \$ 2,685,999 Crockett County \$ 705,630 Culberson County \$ 705,630 Culberson County \$ 140,413 Dallam County \$ 177,663 Dawson County \$ 1,003,409 Deaf Smith County \$ 1,076,298			
Cass County \$ 182,726 Castro County \$ 134,626 Chambers County \$ 771,491 Cherokee County \$ 370,167 Childress County \$ 124,217 Clay County \$ 352,505 Cochran County \$ 537,008 Coke County \$ 511,107 Coleman County \$ 412,862 Collin County \$ 223,119 Collingsworth \$ 146,687 Colorado County \$ 370,206 Comal County \$ 192,727 Comanche County \$ 153,183 Concho County \$ 215,310 Cooke County \$ 1,259,387 Coryell County \$ 134,223 Cottle County \$ 130,931 Crane County \$ 2,685,999 Crockett County \$ 1,893,656 Crosby County \$ 705,630 Culberson County \$ 73,302 Dallam County \$ 173,302 Dallar County \$ 1,003,409 Deaf Smith County \$ 1,003,409 Deaf Smith County \$ 1,076,298			
Castro County \$ 134,626 Chambers County 771,491 Cherokee County 370,167 Childress County 124,217 Clay County \$ 352,505 Cochran County 537,008 Coke County \$ 511,107 Coleman County 412,862 Collin County 223,119 Collingsworth 146,687 Colorado County 370,206 Comal County 192,727 Comal County 153,183 Concho County 1,259,387 Coryell County 1,259,387 Coryell County 134,223 Cottle County 130,931 Crane County 2,685,999 Crockett County 1,893,656 Crosby County 705,630 Culberson County 573,302 Dallam County 140,413 Dallars County 1,003,409 Deaf Smith County 148,525 Delta County 1,076,298 DeWitt County 4,559,074 Dickens County 1,78,0			
Chambers County \$ 771,491 Cherokee County \$ 370,167 Childress County \$ 124,217 Clay County \$ 352,505 Cochran County \$ 537,008 Coke County \$ 511,107 Coleman County \$ 412,862 Collin County \$ 223,119 Collingsworth \$ 146,687 Colorado County \$ 370,206 Comal County \$ 192,727 Comal County \$ 153,183 Concho County \$ 215,310 Cooke County \$ 1,259,387 Coryell County \$ 134,223 Cottle County \$ 130,931 Crane County \$ 2,685,999 Crockett County \$ 1,893,656 Crosby County \$ 705,630 Culberson County \$ 73,302 Dallam County \$ 140,413 Dallas County \$ 277,663 Deaf Smith County \$ 1,003,409 Deaf Smith County \$ 1,076,298 DeWitt County \$ 4,559,074 Dickens County \$ 1,076,298			
Cherokee County \$ 370,167 Childress County \$ 124,217 Clay County \$ 352,505 Cochran County \$ 537,008 Coke County \$ 511,107 Coleman County \$ 412,862 Collin County \$ 223,119 Collingsworth \$ 146,687 Colorado County \$ 370,206 Comal County \$ 192,727 Comanche County \$ 153,183 Concho County \$ 215,310 Cooke County \$ 1,259,387 Coryell County \$ 134,223 Cottle County \$ 130,931 Crane County \$ 2,685,999 Crockett County \$ 1,893,656 Crosby County \$ 705,630 Culberson County \$ 573,302 Dallam County \$ 277,663 Dawson County \$ 1,003,409 Deaf Smith County \$ 1,003,409 Deaf Smith County \$ 1,076,298 DeWitt County \$ 4,559,074 Dickens County \$ 1,78,022			
Clay County \$ 352,505 Cochran County \$ 537,008 Coke County \$ 511,107 Coleman County \$ 412,862 Collin County \$ 223,119 Collingsworth \$ 146,687 Colorado County \$ 370,206 Comal County \$ 192,727 Comanche County \$ 153,183 Concho County \$ 215,310 Cooke County \$ 1,259,387 Coryell County \$ 134,223 Cottle County \$ 130,931 Crane County \$ 2,685,999 Crockett County \$ 1,893,656 Crosby County \$ 705,630 Culberson County \$ 573,302 Dallam County \$ 140,413 Dallas County \$ 277,663 Dawson County \$ 1,003,409 Deaf Smith County \$ 1,003,409 Deaf Smith County \$ 1,076,298 DeWitt County \$ 4,559,074 Dickens County \$ 1,78,022		\$	370,167
Cochran County \$ 537,008 Coke County \$ 511,107 Coleman County \$ 412,862 Collin County \$ 223,119 Collingsworth \$ 146,687 Colorado County \$ 370,206 Comal County \$ 192,727 Comanche County \$ 215,310 Concho County \$ 1,259,387 Coryell County \$ 134,223 Cottle County \$ 130,931 Crane County \$ 2,685,999 Crockett County \$ 1,893,656 Crosby County \$ 705,630 Culberson County \$ 573,302 Dallam County \$ 140,413 Dallas County \$ 277,663 Dawson County \$ 1,003,409 Deaf Smith County \$ 148,525 Delta County \$ 1,076,298 DeWitt County \$ 4,559,074 Dickens County \$ 178,022	Childress County		
Cochran County \$ 537,008 Coke County \$ 511,107 Coleman County \$ 412,862 Collin County \$ 223,119 Collingsworth \$ 146,687 Colorado County \$ 370,206 Comal County \$ 192,727 Comanche County \$ 153,183 Concho County \$ 215,310 Cooke County \$ 1,259,387 Coryell County \$ 130,931 Crane County \$ 2,685,999 Crockett County \$ 1,893,656 Crosby County \$ 705,630 Culberson County \$ 573,302 Dallam County \$ 140,413 Dallas County \$ 277,663 Dawson County \$ 1,003,409 Deaf Smith County \$ 148,525 Delta County \$ 1,076,298 DeWitt County \$ 4,559,074 Dickens County \$ 178,022	Clay County	\$	352,505
Coleman County \$ 412,862 Collin County \$ 223,119 Collingsworth \$ 146,687 Colorado County \$ 370,206 Comal County \$ 192,727 Comanche County \$ 215,318 Concho County \$ 215,310 Cooke County \$ 1,259,387 Coryell County \$ 134,223 Cottle County \$ 2,685,999 Crockett County \$ 1,893,656 Crosby County \$ 705,630 Culberson County \$ 573,302 Dallam County \$ 140,413 Dallas County \$ 277,663 Dawson County \$ 1,003,409 Deaf Smith County \$ 148,525 Delta County \$ 1,076,298 DeWitt County \$ 4,559,074 Dickens County \$ 178,022			537,008
Collin County \$ 223,119 Collingsworth \$ 146,687 Colorado County \$ 370,206 Comal County \$ 192,727 Comanche County \$ 153,183 Concho County \$ 215,310 Cooke County \$ 1,259,387 Coryell County \$ 134,223 Cottle County \$ 130,931 Crane County \$ 2,685,999 Crockett County \$ 1,893,656 Crosby County \$ 705,630 Culberson County \$ 573,302 Dallam County \$ 140,413 Dallas County \$ 277,663 Dawson County \$ 1,003,409 Deaf Smith County \$ 148,525 Delta County \$ 1,076,298 DeWitt County \$ 4,559,074 Dickens County \$ 178,022			
Collingsworth \$ 146,687 Colorado County \$ 370,206 Comal County \$ 192,727 Comanche County \$ 153,183 Concho County \$ 215,310 Cooke County \$ 1,259,387 Coryell County \$ 134,223 Cottle County \$ 2,685,999 Crockett County \$ 1,893,656 Crosby County \$ 705,630 Culberson County \$ 573,302 Dallam County \$ 140,413 Dallas County \$ 277,663 Dawson County \$ 1,003,409 Deaf Smith County \$ 148,525 Delta County \$ 120,774 Denton County \$ 4,559,074 Dickens County \$ 178,022	Coleman County		412,862
Colorado County \$ 370,206 Comal County \$ 192,727 Comanche County \$ 153,183 Concho County \$ 215,310 Cooke County \$ 1,259,387 Coryell County \$ 134,223 Cottle County \$ 2,685,999 Crockett County \$ 1,893,656 Crosby County \$ 705,630 Culberson County \$ 573,302 Dallam County \$ 140,413 Dallas County \$ 277,663 Dawson County \$ 1,003,409 Deaf Smith County \$ 148,525 Delta County \$ 120,774 Denton County \$ 1,076,298 DeWitt County \$ 4,559,074 Dickens County \$ 178,022	Collin County		
Comal County \$ 192,727 Comanche County \$ 153,183 Concho County \$ 215,310 Cooke County \$ 1,259,387 Coryell County \$ 134,223 Cottle County \$ 2,685,999 Crockett County \$ 1,893,656 Crosby County \$ 705,630 Culberson County \$ 573,302 Dallam County \$ 140,413 Dallas County \$ 277,663 Dawson County \$ 1,003,409 Deaf Smith County \$ 148,525 Delta County \$ 120,774 Denton County \$ 1,076,298 DeWitt County \$ 4,559,074 Dickens County \$ 178,022			
Comanche County \$ 153,183 Concho County \$ 215,310 Cooke County \$ 1,259,387 Coryell County \$ 134,223 Cottle County \$ 2,685,999 Crockett County \$ 1,893,656 Crosby County \$ 705,630 Culberson County \$ 573,302 Dallam County \$ 140,413 Dallas County \$ 277,663 Dawson County \$ 1,003,409 Deaf Smith County \$ 148,525 Delta County \$ 1,076,298 DeWitt County \$ 4,559,074 Dickens County \$ 178,022			
Concho County \$ 215,310 Cooke County \$ 1,259,387 Coryell County \$ 134,223 Cottle County \$ 130,931 Crane County \$ 2,685,999 Crockett County \$ 705,630 Crosby County \$ 705,630 Culberson County \$ 573,302 Dallam County \$ 140,413 Dallas County \$ 277,663 Dawson County \$ 1,003,409 Deaf Smith County \$ 148,525 Delta County \$ 120,774 Denton County \$ 1,076,298 DeWitt County \$ 4,559,074 Dickens County \$ 178,022			
Cooke County \$ 1,259,387 Coryell County \$ 134,223 Cottle County \$ 130,931 Crane County \$ 2,685,999 Crockett County \$ 705,630 Crosby County \$ 705,630 Culberson County \$ 573,302 Dallam County \$ 140,413 Dallas County \$ 277,663 Dawson County \$ 1,003,409 Deaf Smith County \$ 148,525 Delta County \$ 120,774 Denton County \$ 1,076,298 DeWitt County \$ 4,559,074 Dickens County \$ 178,022			
Coryell County \$ 134,223 Cottle County \$ 130,931 Crane County \$ 2,685,999 Crockett County \$ 1,893,656 Crosby County \$ 705,630 Culberson County \$ 573,302 Dallam County \$ 140,413 Dallas County \$ 277,663 Dawson County \$ 1,003,409 Deaf Smith County \$ 148,525 Delta County \$ 120,774 Denton County \$ 1,076,298 DeWitt County \$ 4,559,074 Dickens County \$ 178,022			
Cottle County \$ 130,931 Crane County \$ 2,685,999 Crockett County \$ 1,893,656 Crosby County \$ 705,630 Culberson County \$ 573,302 Dallam County \$ 140,413 Dallas County \$ 277,663 Dawson County \$ 1,003,409 Deaf Smith County \$ 148,525 Delta County \$ 120,774 Denton County \$ 1,076,298 DeWitt County \$ 4,559,074 Dickens County \$ 178,022			
Crane County \$ 2,685,999 Crockett County \$ 1,893,656 Crosby County \$ 705,630 Culberson County \$ 573,302 Dallam County \$ 140,413 Dallas County \$ 277,663 Dawson County \$ 1,003,409 Deaf Smith County \$ 148,525 Delta County \$ 120,774 Denton County \$ 1,076,298 DeWitt County \$ 4,559,074 Dickens County \$ 178,022			
Crockett County \$ 1,893,656 Crosby County \$ 705,630 Culberson County \$ 573,302 Dallam County \$ 140,413 Dallas County \$ 277,663 Dawson County \$ 1,003,409 Deaf Smith County \$ 148,525 Delta County \$ 120,774 Denton County \$ 1,076,298 DeWitt County \$ 4,559,074 Dickens County \$ 178,022			
Crosby County \$ 705,630 Culberson County \$ 573,302 Dallam County \$ 140,413 Dallas County \$ 277,663 Dawson County \$ 1,003,409 Deaf Smith County \$ 148,525 Delta County \$ 120,774 Denton County \$ 1,076,298 DeWitt County \$ 4,559,074 Dickens County \$ 178,022			
Cuiberson County \$ 573,302 Dallam County \$ 140,413 Dallas County \$ 277,663 Dawson County \$ 1,003,409 Deaf Smith County \$ 148,525 Delta County \$ 120,774 Denton County \$ 1,076,298 DeWitt County \$ 4,559,074 Dickens County \$ 178,022			
Dallam County \$ 140,413 Dallas County \$ 277,663 Dawson County \$ 1,003,409 Deaf Smith County \$ 148,525 Delta County \$ 120,774 Denton County \$ 1,076,298 DeWitt County \$ 4,559,074 Dickens County \$ 178,022	Culberson County		
Dallas County \$ 277,663 Dawson County \$ 1,003,409 Deaf Smith County \$ 148,525 Delta County \$ 120,774 Denton County \$ 1,076,298 DeWitt County \$ 4,559,074 Dickens County \$ 178,022			
Dawson County \$ 1,003,409 Deaf Smith County \$ 148,525 Delta County \$ 120,774 Denton County \$ 1,076,298 DeWitt County \$ 4,559,074 Dickens County \$ 178,022			
Deaf Smith County \$ 148,525 Delta County \$ 120,774 Denton County \$ 1,076,298 DeWitt County \$ 4,559,074 Dickens County \$ 178,022			
Delta County \$ 120,774 Denton County \$ 1,076,298 DeWitt County \$ 4,559,074 Dickens County \$ 178,022			
Denton County \$ 1,076,298 DeWitt County \$ 4,559,074 Dickens County \$ 178,022		\$	
DeWitt County \$ 4,559,074 Dickens County \$ 178,022		\$	1,076,298
Dickens County \$ 178,022			
Dimmit County \$ 6,273,935	Dickens County		178,022
	Dimmit County	\$	6,273,935

		Estimated Allocation by
County	1	County
Donley County	\$	132,575
Duval County	\$	820,573
Eastland County	\$	
	\$	256,273
Ector County		7,174,311
Edwards County	\$	210,897
El Paso County	\$	93,474
Ellis County	\$	270,314
Erath County	\$	212,917
Falls County	\$	182,807
Fannin County	\$	174,601
Fayette County	\$	682,928
Fisher County	\$	
Fisher County		539,165
Floyd County	\$	120,273
Foard County	\$	151,394
Fort Bend County	\$	775,699
Franklin County	\$	303,770
Freestone County	\$	697,849
Frio County	\$	1,088,389
	\$	3,762,350
Gaines County		
Galveston County	\$	355,132
Garza County	\$	590,912
Gillespie County	\$	115,082
Glasscock County	\$	5,635,320
Goliad County	\$	440,518
Gonzales County	\$	3,782,191
	\$	298,624
Gray County		
Grayson County	\$	439,497
Gregg County	\$	1,024,358
Grimes County	\$	366,946
Guadalupe County	\$	1,458,275
Hale County	\$	274,609
Hall County	\$	110,979
Hamilton County	\$	135,266
	\$	
Hansford County		225,449
Hardeman County	\$	203,586
Hardin County	\$	738,775
Harris County	\$	751,717
Harrison County	\$	910,535
Hartley County	\$	215,860
Haskell County	\$	292,971
	\$	
Hays County		174,425
Hemphill County	\$	1,905,341
Henderson County	\$	286,847
Hidalgo County	\$	796,051
Hill County	\$	250,315
Hockley County	\$	1,881,204
Hood County	\$	645,386
Hopkins County	\$	174,670
	\$	
Houston County		698,808
Howard County	\$	3,545,385
Hudspeth County	\$	92,407
Hunt County	\$	168,235
Hutchinson County	\$	314,090
Irion County	\$	2,279,790
Jack County	\$	1,266,152
Jackson County	\$	589,989
	\$	279,653
Jasper County		
Jeff Davis County	\$	101,871
Jefferson County	\$	1,013,521
Jim Hogg County	\$	290,515
Jim Wells County	\$	414,071
Johnson County	\$	1,184,679
JULIAON COUNTY		
Jones County	\$	433,839

	_	
		Estimated
County	1	Allocation by
County	-	County
Kaufman County Kendall County	\$	235,883 124,237
Kenedy County	\$	314,484
Kent County	\$	853,584
Kerr County	\$	121,221
Kimble County	\$	104,751
King County	\$	297,387
Kinney County	\$	125,305
Kleberg County	\$	533,525
Knox County	\$	168,572
La Salle County	\$	5,961,191
Lamar County	\$	135,122
Lamb County	\$	188,817
Lampasas County	\$	139,839
Lavaca County	\$	881,662
Lee County	\$	355,297
Leon County Liberty County	\$	658,848 680,183
Limestone County	\$	431,109
Lipscomb County	\$	1,217,557
Live Oak County	\$	2,228,522
Llano County	\$	109,721
Loving County	\$	1,536,088
Lubbock County	\$	342,190
Lynn County	\$	261,265
Madison County	\$	807,778
Marion County	\$	211,075
Martin County	\$	6,659,794
Mason County	\$	106,927
Matagorda County	\$	460,441 396,593
Maverick County McCulloch County	\$	132,373
McLennan County	\$	194,440
McMullen County	\$	4,283,398
Medina County	\$	565,837
Menard County	\$	167,967
Midland County	\$	5,527,928
Milam County	\$	2,070,110
Mills County	\$	112,337
Mitchell County	\$	1,381,430
Montague County	\$	2,435,735
Montgomery County	\$	688,702 547,303
Moore County Morris County	\$	118,029
Motley County	\$	118,479
Nacogdoches	\$	464,657
Navarro County	\$	314,036
Newton County	\$	290,481
Nolan County	\$	675,321
Nueces County	\$	565,047
Ochiltree County	\$	1,176,219
Oldham County	\$	329,907
Orange County	\$	408,078
Palo Pinto County	\$ \$	558,005 1 892 852
Panola County	\$	1,892,852 1,270,036
Parker County Parmer County	\$	130,262
Pecos County	\$	1,837,962
Polk County	\$	448,157
Potter County	\$	206,752
Presidio County	\$	92,360
Rains County	\$	141,303
Randall County	\$	150,327
Reagan County	\$	3,254,795

ESTIMATED ALLOCATION BY COUNTY

		Estimated
		Allocation by
County	Ì	County
Real County	\$	111,346
Red River County	\$	163,515
Reeves County	\$	2,681,959
Refugio County	\$	1,287,908
Roberts County	\$	990,668
Robertson County	\$	711,317
Rockwall County	\$	174,947
Runnels County	\$	335,664
Rusk County	\$	1,153,314
Sabine County	\$\$	145,156
San Augustine	69	431,679
San Jacinto County	69	291,048
San Patricio County	\$	650,875
San Saba County	\$	106,946
Schleicher County	\$	435,121
Scurry County	\$	1,867,324 618,558
Shackelford County	9 \$	514,975
Shelby County Sherman County	\$	248,572
Smith County	\$	438,300
Somerveil County	\$	232,054
Starr County	\$	802,356
Stephens County	\$	1,335,678
Sterling County	\$	634,077
Stonewall County	\$	524,238
Sutton County	\$	267,515
Swisher County	\$	136,912
Tarrant County	\$	2,445,810
Taylor County	8	311,696
Terrell County	\$	169,491
Terry County	\$	746,156
Throckmorton	,	427 400
County	\$	437,100 311,042
Titus County Tom Green County	\$	400,728
Travis County	\$	182,489
Trinity County	\$	162,124
Tyler County	\$	401,661
Upshur County	\$	630,889
Upton County	\$	5,382,987
Uvalde County	\$	202,982
Val Verde County	\$	131,188
Van Zandt County	\$	279,644
Victoria County	\$	619,724
Walker County	\$	231,844
Waller County	\$	335,289
Ward County	\$	3,857,626
Washington County	\$	283,203
Webb County	\$	5,152,306
Wharton County	\$	898,201
Wheeler County	\$	3,402,160 1,114,267
Wichita County Wilbarger County	\$	484,305
Willacy County	\$	333,980
Williamson County	\$	171,354
Wilson County	\$	832,865
Winkler County	\$	1,260,429
Wise County	\$	2,177,665
Wood County	\$	680,367
Yoakum County	\$	2,765,550
Young County	\$	577,529
Zapata County	\$	509,243
Zavala County	\$	886,210

EXHIBIT A

Economically Disadvantaged Counties FY 2014

FY 2014 Eligible Counties				
Anderson	Lamar			
Angelina	Leon			
Atascosa	Liberty			
Bastrop	Madison			
Bee	Marion			
Bosque	Matagorda			
Bowie	Maverick			
Brooks	McLennan			
Caldwell	Medina			
Calhoun	Milam			
Cameron	Mitchell			
Camp	Morris			
Cass	Navarro			
Cherokee	Newton			
Concho	Presidio			
Crosby	Rains			
Dawson	Red River			
Delta	Reeves			
Dickens	Runnels			
Duval	Sabine			
El Paso	San Augustine			
Ellis	San Jacinto			
Falls	San Saba			
Fannin	Shelby			
Floyd	Starr			
Grayson	Titus			
Grimes	Trinity			
Hall	Tyler			
Henderson	Uvalde			
Hidalgo	Val Verde			
Hill	Walker			
Houston	Waller			
Hunt	Webb			
Jasper	Wharton			
Johnson	Willacy			
Jones	Wood			
Karnes	Zapata			
Kaufman	Zavala			
Kinney				

TEXAS COMMISSION ON JAIL STANDARDS

EXECUTIVE DIRECTOR Brandon S. Wood



P.O. Box 12985 Austin, Texas 78711 Voice: (512) 463-5505

Fax: (512) 463-3185

Agency Website: http://www.tcis.state.tx.us
E-mail Address: Brandon.wood@tcjs.state.tx.us

November 25, 2013

Sheriff Melvin Mayo Jack County Sheriff's Office 1432 FM 3344 Jacksboro, TX 76458

Dear Sheriff Mayo,

FILED FOR RECORD

DEC 0 2 2013

JANICE ROBINSON, County Clerk
JACK COUNTY, TEXAS

DEPUTY

The Texas Commission on Jail Standards wishes to acknowledge the excellent work of the Jack County Sheriff's Office with a Certificate of Compliance for the Jack County Jail. The most recent inspection of your facility on November 21, 2013 by Texas Commission on Jail Standards Inspector Jacqueline Semmler has demonstrated that your facility is in compliance with Texas Minimum Jail Standards.

The Certificate of Compliance demonstrates your outstanding leadership and the diligent work of your staff in complying with minimum jail standards. In addition, this achievement is a direct result of your office's commitment to excellence and is an example of dedication and professionalism in maintaining a safe, secure, and sanitary facility.

Providing the essential budgetary support for jail operations is also imperative to achieving compliance, so let me also congratulate the Jack County Commissioners' Court for their vital support of jail operations.

The citizens of Jack County should be proud of your combined efforts, as is the Texas Commission on Jail Standards.

Best regards,

Brandon S. Wood Executive Director

BW/ci

: Judge Mitchell G. Davenport, Jack County

hu D. Wood

Judge Donna S. Klaeger, Burnet, Chair Stanley D. Egger, Abilene, Vice Chair Irene A. Armendariz, Austin Allan D. Cain, Carthage Jerry W. Lowry, New Caney Larry S. May, Sweetwater

The Commission on Jail Standards welcomes all suggestions and will promptly respond to all complaints directed against the agency or any facilities under its purview.

Sheriff Gary Painter, Midland Dr. Michael M. Seale, M.D., Houston Sheriff Dennis D. Wilson, Groesbeck

Mission Statement
To empower local government to provide safe, secure and suitable local jall facilities through proper rules and procedures while promoting innovative programs and ideas.





Texas Commission on Jail StandardsFILED FOR RECORD

O'CLOCK M.

Jack County

DEC 0 2 2013

November 21, 2013

Jacksboro, Texas

BY JACK COUNTY, TEXAS DEPUTY

JANICE ROBINSON, County Clerk

Date(s) of Inspection

SUBJECT:

INSPECTION REPORT

State Law requires periodic inspections of county jail facilities (VTCA, Local Government Code, Chapter 351, VTCA, Government Code, Chapter 511; Chapter 297.8, Texas Commission on Jail Standards).

The facility was inspected on the date(s) indicated above, and it was determined that deficiencies exist. You are urged: (1) to give these areas of noncompliance your serious and immediate consideration; and (2) to promptly initiate and complete appropriate corrective measures. The Commission is available to discuss or assist you with the appropriate corrective measures required.

Failure to initiate and complete corrective measures following receipt of the Notice of Noncompliance may result in the issuance of a Remedial Order (Chapter 297.8, et seq.).

This facility was inspected on the date(s) indicated above. There were no deficiencies noted and upon review of this report by the Executive Director of the Texas Commission on Jail Standards, a certificate of Compliance may be issued per the requirements of VTCA, Chapter 511 and Texas Minimum Jail Standards.

Authenticated:	Inter-Office Use Only		
Jackie Semmler, TCJS Inspector	Received by:	Date	
	Reviewed by:	Date	

cc:

Judge Sheriff

Individuals and/or entities regulated by the Texas Commission on Jail Standards shall direct all complaints regarding the commission procedures and functions to the Executive Director at: P.O. Box 12985 Austin, Texas 78711 (512) 463-5505 Fax (512) 463-3185 or at our agency website at www.tcjs.state.tx.us.

ANNUAL JAIL REPORT

County: Jack						
Sheriff: Melvin Ma	vo	Judge:	Mitchell G. Davenport			
	mmayo@jackcountysheriff.com			countyjaudge@jackcounty.org		
Jail Administrator: Mai	y Page	Inspector:		Jackie Semmler		
email mpage@jackcounty		тороског.		· O		
Last Inspection November 14, 2012	Compliant	Yes	Inspect	ion Date(s) Novembe	r 21, 2013	
Remedial Order N/A Effect:						
-				Contract Inmates Housed		
Reportable Incidents Fires 0	Escapes _	0	FOR	Baylor	1	
(Previous 12 month History) Deaths 0	Walkaway _		FOR	Wise	1	
Suicides 0	Secured _	0		County3		
				County4		
				County5		
Date Plans ApprovedO	ctober 29, 2013			County6		
1. Facility Name Jack County Law Er				Drill Time_	48 sec	
Address 1432 FM 3344, Jacksboro, TX.	*********			Facility Capacity_	108	
	1×#(940) 567-65			Average Daily Population_	•	
Built 2004 Renovated N/A	Addition _	N/A		Housing Total this Date_	·16	
Type Max	Number of Variances _	0		Holding Total this Date _	0	
2. Facility Name				Drill Time_		
	Zin Code			Facility Capacity_		
	Zip Code _ ax#		•	Average Daily Population		
						
Built Renovated	Addition			Housing Total this Date_		
Туре Мах	Number of Variances			Holding Total this Date _		
3. Facility Name				Drill Time_		
Address	Zip Code			Facility Capacity		
· · · · · · · · · · · · · · · · · · ·	· ×#			Average Daily Population		
Built Renovated	Addition			Housing Total this Date		
	Number of Variances		•	Holding Total this Date		
	<u> </u>					
Housing Capacity 108	Holding Capac	city _	24	Females 4		
Cells Capacit	y	Cells	Capacity	(Female Population Today)		
Sep Cells 12 12	Holding Cells		15	# of Cells 12	j)	
Single Cells 0 0	Detoxification Cells		8	# of Bunks 48	į.	
M.O. Cells 12 96 Dorms 0 0	Violent Cells		1			
Dorms	Construct	ion Security L	ovel	Contract Inmates		
Medical Cells 0 0	Minimum Ca	•	0	100 + Capacity (30% + Non	- TX)	
Notes:	Medium Ca	· · · -	0] No	
Neg. pressure cells are included in sep. cell counts.	Maximum Ca	-	108		· · · · · · · · · · · · · · · · · · ·	
Population: Housing 16	Hold/Detox/Violent	<u>o</u>	;	Total System Population	16	
Total Inspection Time 4.5 hours			Total A	verage Daily Population	11.82	
Melin Grando	Int	terview with	Court Repre	sentative Fa	-	
Sheriff				sentative Yes	∐ No	
Marie Dage	•		1/11	. 11 In. Sel		
lail Attaining		_		Sout Bornant		
Jali Administrator U		Co	/	Court Representative		
		•	TERK	y WARY		

Rev. 1/05/2011

TEXAS COMMISSION ON JAIL STANDARDS - INSPECTION REQUIREMENTS REVIEW

Jackie Semmler, TCJS Inspector

Facility Name: Jack County Jail

Date:

November 21, 2013

Chapter	Title	Comments
259	New Construction	Conducted a walk through inspection of the facility.
261	Existing Construction	Not applicable.
263	Life Safety	Inspected life safety equipment and conducted and observed emergency drill. Reviewed documentation Conducted staff interviews.
265	Admission	Reviewed a random sample of 2 inmate files. Interviewed staff. Reviewed policy.
267	Release	Reviewed a random sample of 2 inmate files. Interviewed staff.
269	Records/Procedures	Reviewed policy and documentation. Interviewed staff and reviewed ADA compliance evaluation.
271	Classification	Reviewed a random selection of 2 inmate files. Reviewed staff training records. Reviewed internal classificatio audits. Reviewed policy. Interviewed staff.
273	Health Services	Reviewed a random selection of 2 files. Interviewed staff and inmates. Reviewed training records. Reviewe policy.
275	Supervision	Reviewed a random selection of 13 officer TCLEOSE certification records. Reviewed officer documentation interviewed staff.
277	Personal Hygiene	Conducted a facility walk through. Reviewed facility schedule.
279	Sanitation	Conducted a facility walk through. Interviewed staff and inmates. Reviewed policy.
281	Food Service	Conducted walk through inspection in kitchen area. Interviewed staff. Reviewed documentation.
283.1	Discipline	Reviewed 3 disciplinary hearing records. Interviewed staff and inmates. Reviewed policy. Reviewed inmat
283.3	Grievance	Reviewed 4 inmate grievance/complaints. Reviewed policy. Interviewed staff and inmates.
285	Exercise	Walk through of exercise area conducted. Reviewed documentation. Interviewed staff and inmates.
287	Education/Library	Reviewed policy and schedule. Interviewed staff and inmates.
289	Work Assignments	Reviewed policy and schedule. Interviewed staff and inmates.
291.1	Telephone	Reviewed policy and schedule. Interviewed staff and inmates.
291.2	Correspondence	Reviewed policy and schedule. Interviewed staff and inmates.
291.3	Commissary	Reviewed policy and schedule. Interviewed staff and inmates.
291.4	Visitation	Reviewed policy and schedule. Interviewed staff and inmates.
291.5	Religious Practices	Reviewed policy and schedule. Interviewed staff and inmates.
XXX	Variances	Not applicable.
XXX	Remedial Orders	Not applicable.
XXX	Complaints	Not applicable.
xxx	CCQ	CCQ inquiries are being submitted through TLETS as required.

OCLOCK

DEC 0 2 2013

JANICE ROBINSON, County Clerk
JACK COUNTY, TEXAS

DEPUTY

JACK COUNTY

EARLENE RHOADES
COUNTY AUDITOR

100 MAIN, ROOM 202 JACKSBORO TEXAS 76458

(940) 567-2663

JACKSBORO, TEXAS

November 19, 2013

Melvin Mayo Jack County Sheriff 1432 Post Oak Road Jacksboro, Texas 76458

Sheriff Mayo,

We have audited the financial statements of the Jack County Seizure Account thru the month ending September 30, 2013. We conducted our audit in accordance with generally accepted auditing standards and the Government Auditing Standards, issued by the Comptroller General of the United States.

Expenditures and revenues are supported by adequate documentation and all purchases adhere to the requirements of the Local Government Code Section 341.015.

Respectfully,

seloan I enclose

Earlene Rhoades
Jack County Auditor
100 Main Room 202
Jacksboro, Texas 76458

JACK COUNTY SEIZURE ACCOUNT 2012

MONTH/YR	BEGINNING BALANCE	DEBITS	CREDITS	INTEREST	TOTAL
Jan-12	\$7,016.57 [′]	\$0.00	\$0.00	\$0.31	\$7,016.88
Feb-12	\$7,016.88	\$0.00	\$0.00	\$0.28	\$7,017.16
Mar-12	\$7,017.16	\$0.00	\$0.00	\$0.29	\$7,017.45
Apr-12	\$7,017.45	\$0.00	\$0.00	\$0.30	\$7,017.75
May-12	\$7,017.75	\$0.00	\$0.00	\$0.30	\$7,018.05
Jun-12	\$7,018.05	\$0.00	\$0.00	\$0.28	\$7,018.33
Jul-12	\$7,018.33	\$0.00	\$0.00	\$0.31	\$7,018.64
Aug-12	\$7,018.64	\$0.00	\$0.00	\$0.30	\$7,018.94
Sep-12	\$7,018.94	\$0.00	\$0.00	\$0.27	\$7,019.21
Oct-12	\$7,019.21	\$0.00	\$0.00	\$0.32	\$7,019.53
Nov-12	\$7,019.53	\$0.00	\$0.00	\$0.29	\$7,019.82
Dec-12	\$7,019.82	\$0.00	\$0.00	\$0.30	\$7,020.12
TOTAL	\$7,016.57	\$0.00	\$0.00	\$3.55	\$7,020.12

JACK COUNTY SEIZURE ACCOUNT 2013

MONTH/YR	BEGINNING BALANCE	DEBITS	CREDITS	INTEREST	TOTAL
Jan-13	\$7,020.12	\$0.00	\$0.00	\$0.30	\$7,020.42
Feb-13	\$7,020.42	\$0.00	\$0.00	\$0.27	\$7,020.69
Mar-13	\$7,020.69	\$0.00	\$0.00	\$0.28	\$7,020.97
Apr-13	\$7,020.97	\$0.00	\$0.00	\$0.31	\$7,021.28
May-13	\$7,021.28	\$0.00	\$0.00	\$0.30	\$7,021.58
Jun-13	\$7,021.58	\$0.00	\$0.00	\$0.27	\$7,021.85
Jul-13	\$7,021.85	\$0.00	\$0.00	\$0.32	\$7,022.17
Aug-13	\$7,022.17	\$0.00	\$653.97	\$0.31	\$7,676.45
Sep-13	\$7,676.45	\$0.00	\$0.00	\$0.33	\$7,676.78
Oct-13					
Nov-13					
Dec-13					

TOTAL	\$7,020.12	\$0.00	\$653.97	\$2.69	\$7,676.78